

heritage

Portfolio Information

Strategy Name	Crossing Point Heritage Strategic			
Inception Date	02/12/2019			
Portfolio Risk Score	43.24			
Portfolio Risk Score Date	29/02/2024			
Base Currency	Pound Sterling			
On or Off Platform	On			
Managed Portfolio	Yes			
VAT on Fees	No			

Time Period: 01/04/2021 to 31/03/2024

	Heritage Strategic	IA Mixed 40-85%					
Std Dev	10.19	8.42					
Alpha	-6.23	0.00					
Beta	1.02	1.00					
Sharpe Ratio	-0.57	-0.17					
Sortino Ratio	-0.69	-0.22					
Max Drawdown	-25.47	-12.79					
Heritage Strategic Allocation: 31/03/2024							
International		15.50					
US		11.00					
UK		12.00					
Europe		4.50					
Japan		4.00					
Pacific		5.00					
Emerging Markets		4.00					
Property		3.75					
Healthcare		_					
Technology		3.00					
Financials		2.50					
Mining		1.50					
Equity Total		70.00					
Fixed Income		27.00					
Short Term Money Market		0.00					
Cash		3.00					
Portfolio Costs							

31 Mar 2024 Investment Objective

The Heritage Strategic Portfolio is a growth strategy with an equity allocation comprised primarily of investment trusts. It is aimed at medium to long-term investors who are seeking capital growth from a strategic portfolio of diversified investments.

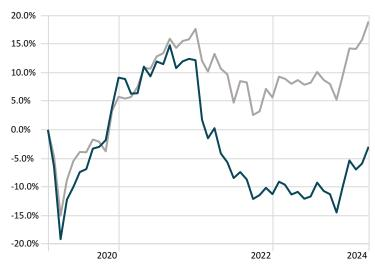
The equity element of this portfolio will not exceed 70%.

The chosen investment trusts and funds can invest in UK and overseas equities, commercial property, fixed interest securities, natural resources, precious metals or cash.

The Heritage Strategic Portfolio is benchmarked against the average performance of the IA Mixed Investment 40-85% equity sector.

Performance Chart since launch on Feb 1st 2020

Time Period: 01/02/2020 to 31/03/2024



Crossing Point Heritage Strategic -3.0% =IA Mixed Investment 40-85% Shares 19.0%

Trailing Returns

	3 Months	6 Months	1 Year	3 Years	Since Launch
Heritage Strategic	2.54	9.36	9.42	-8.79	-2.95
IA Mixed 40-85%	4.14	10.15	10.11	10.67	18.96

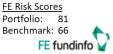
Discrete Calendar Year Returns 01/04/2023 -31/03/2024 01/04/2022 -31/03/2023 01/04/2021 -31/03/2023 Heritage Strategic 9.42 -11.56 -5.74 A Mixed 40-85% 10.11 -4.62 5.38

defaqto ★★★★★

EXPERT RATED

Fund Charges - OCF

UK DFM Fee

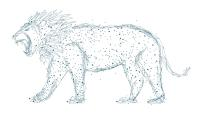


0.30

0.76

Visit us at www.crossingpoint.co.uk

» crossing point



Important Information

The Crossing Point Portfolio Management Service is only available to investors who use the ongoing services of a financial adviser. For information purposes only, please contact a personal financial adviser for further information.

Independent financial advisers take no responsibility for the underlying investment strategy, the investment process and selected funds are the responsibility of Crossing Point Investment Managements' Discretionary Fund Managers. By the nature of discretionary fund management, holdings will be bought and sold, but the investment manager will not seek your permission to do this. Investment decisions will be the responsibility of the Discretionary Fund Manager.

Calculation of the fund OCFs shown is provided by FE Fundinfo. This charge may vary across the various platforms where the portfolios are available. Please refer to your investment adviser for details.

Performance Calculation: Performance is quoted on an annualised basis and calculated through Morningstar Direct. The performance calculations are provided for illustrative purposes only and should not be viewed as the performance of a specific client account. Performance is shown inclusive of ongoing fund charges but gross of transaction, platform, IFA, incidental, and Crossing Point's investment management charge. Deductions for these charges will have the result of reducing the illustrated performance.

Past performance is not a guide to future performance. The value of investments and any income from them can fall and you may get back less than you invested. If you invest in currencies other than your own, fluctuations in currency value will mean that the value of your investment will move independently of the underlying asset. The information contained in this documentation has been taken from sources stated and is believed to be reliable and accurate, but without further investigation cannot be warranted as to accuracy or completeness. Tax concessions are not guaranteed and may be changed at any time, their value will depend on individual circumstances.

The information provided by Morningstar Direct and FE fundinfo is used at your own risk. Morningstar and FE fundinfo take care to ensure that the information provided is correct. Neither Morningstar or Crossing Point Investment Management warrants or guarantee the content of the information, nor do we accept any responsibility for error, inaccuracies, omissions, or any inconsistencies herein.

Detail of the nature of the investments, the commitment required, and the specific risk warnings are described in the Crossing Point Investment Management Terms of Business with a financial adviser. Reference to any particular fund or portfolio does not constitute a recommendation for investment purposes. Indices are used for comparative purposes only. Persons who do not have professional experience in matters relating to investments should speak with a financial adviser before making an investment decision.

Issued by Crossing Point Investment Management Ltd (registered no.08776208) is authorised and regulated by the Financial Conduct Authority (FCA no. 813549), Registered address 7 Uplands Crescent, Swansea, SA2 0PA. For your protection, calls may be monitored and recorded for training and quality assurance purposes.