



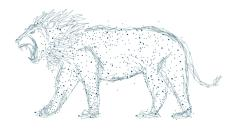
#### **Portfolio Infomation**

Strategy Name	Crossing Point Heritage Cautious
Inception Date	02/12/2019
Portfolio Risk Score	28.90
Portfolio Risk Score Date	31/12/2023
Base Currency	Pound Sterling
On or Off Platform	On
Managed Portfolio	Yes
VAT on Fees	No

Time Period: 01/01/2021 to 31/12/2023

	Heritage Cautious	IA Mixed 20-60%			
Std Dev	7.19	6.91			
Alpha	-4.19	0.00			
Beta	0.91	1.00			
Sharpe Ratio	-0.61	-0.30			
Sortino Ratio	-0.74	-0.38			
Max Drawdown	-18.11	-12.38			
Heritage Cautious Allocation: 31/12/2023					
International		9.75			
US		6.00			
υк		7.00			
Europe		3.00			
Japan		2.25			
Pacific		3.00			
Emerging Markets		2.50			
Property		3.25			
Clean Energy		2.75			
Technology		2.50			

## 31 Dec 2023



### EDITION 21

#### **Investment Objective**

The Heritage Cautious Portfolio is a growth strategy with an equity allocation comprised primarily of investment trusts. It is aimed at medium to long-term investors who are seeking capital growth from a cautious portfolio of diversified investments.

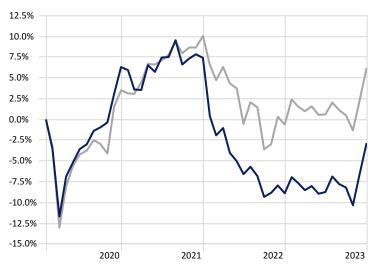
The equity element of this portfolio will not exceed 45%.

The chosen investment trusts and funds can invest in UK and overseas equities, commercial property, fixed interest securities, natural resources, precious metals or cash.

The Heritage Cautious Portfolio is benchmarked against the average performance of the IA Mixed Investment 20-60% equity sector.

#### Performance Chart since launch on Feb 1st 2020

Time Period: 01/02/2020 to 31/12/2023



Crossing Point Heritage Cautious -2.8% =IA Mixed Investment 20-60% Shares

01/01/2023 -

31/12/2023

6.62

6.86

Trailing Returns

**Discrete Calendar Year Returns** 

**Heritage Cautious** 

IA Mixed 20-60%

2.00

1.00

45.00

52.00

0.00 3.00

	3 Months	6 Months	1 Year	3 Years	Since Launch
Heritage Cautious	5.82	6.45	6.62	-8.60	-2.84
IA Mixed 20-60%	5.68	5.56	6.86	2.61	6.20

## Portfolio Costs

**Financials** 

**Equity Total** 

Fixed Income


Short Term Money Market

Mining

Cash

UK DFM Fee	0.30
Fund Charges - OCF	0.57





Visit us at www.crossingpoint.co.uk

01/01/2022 -

31/12/2022

-15.15

-9.67

6.2%

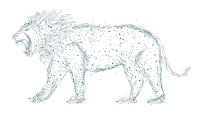
01/01/2021 -

31/12/2021

1.04

6.31

# » crossing point



# **Important Information**

The Crossing Point Portfolio Management Service is only available to investors who use the ongoing services of a financial adviser. For information purposes only, please contact a personal financial adviser for further information.

Independent financial advisers take no responsibility for the underlying investment strategy, the investment process and the choice of funds will be based purely on Crossing Point Discretionary Fund Managers' experience within the market. By the nature of tactical trading, holdings will be regularly bought and sold, but the investment manager will not seek your permission to do this. Investment decisions will be the responsibility of the Discretionary Fund Manager.

Calculation of the fund OCFs are shown applicable to the Nucleus Platform. This charge may vary across the various platforms where the portfolios are available. Please refer to your investment adviser for details.

Performance Calculation: Performance is quoted on an annualised basis and calculated through Morningstar Direct and provided for illustrative purposes only and should not be viewed as the performance of a specific client account. Performance is shown inclusive of ongoing fund charges but gross of transaction, platform, IFA, incidental, and Crossing Point's investment management charge. Deductions for these charges will have the result of reducing the illustrated performance.

Past performance is not a guide to future performance. The value of investments and any income from them can fall and you may get back less than you invested. If you invest in currencies other than your own, fluctuations in currency value will mean that the value of your investment will move independently of the underlying asset. The information contained in this documentation has been taken from sources stated and is believed to be reliable and accurate, but without further investigation cannot be warranted as to accuracy or completeness. Tax concessions are not guaranteed and may be charged at any time, their value will depend on individual circumstances.

The information provided by Morningstar Direct is used at your own risk. Morningstar takes care to ensure that the information provided is correct. Neither Morningstar or Crossing Point Investment Management warrants or guarantee the content of the information, nor do we accept any responsibility for error, inaccuracies, omissions or any inconsistencies herein.

Detail of the nature of the investments, the commitment required, and the specific risk warnings are described in the Crossing Point Investment Management Terms of Business with a financial adviser. Reference to any particular fund or portfolio does not constitute a recommendation for investment purposes. Indices are used for comparative purposes only. Persons who do not have professional experience in matters relating to investments should speak with a financial adviser before making an investment decision.

Issued by Crossing Point Investment Management Ltd (registered no.08776208) is authorised and regulated by the Financial Conduct Authority (FCA no. 813549), Registered address 7 Uplands Crescent, Swansea, SA2 0PA. For your protection, calls may be monitored and recorded for training and quality assurance purposes.